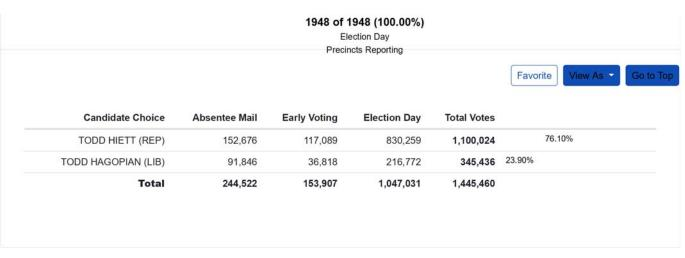
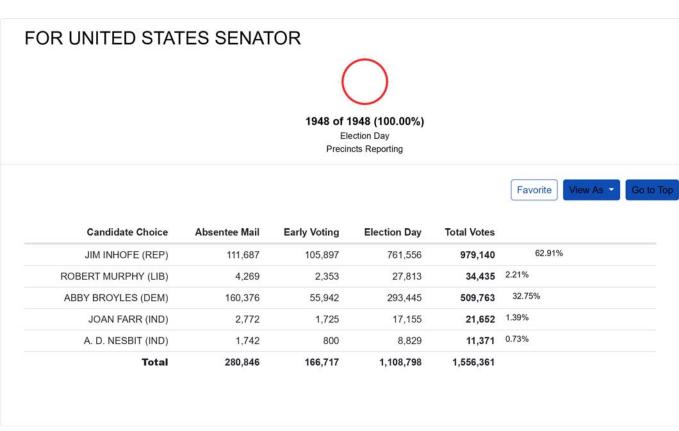
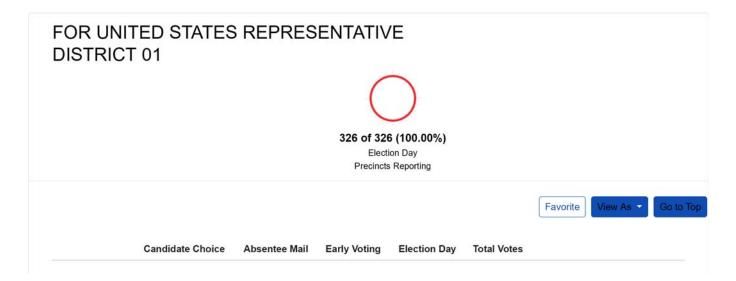


FOR CORPORATION COMMISSIONER









| 3 | Total Votes | Election Day | Early Voting | Absentee Mail | Candidate Choice |
|--------|--------------------|---------------------|--------------|---------------|--------------------------|
| 63.70% | 213,700 | 168,996 | 15,321 | 29,383 | KEVIN HERN (REP) |
| 32.68% | 109,641 | 62,651 | 9,405 | 37,585 | KOJO ASAMOA-CAESAR (DEM) |
| 3.62% | 12,130 | 8,853 | 637 | 2,640 | EVELYN L. ROGERS (IND) |
| 1 | 335,471 | 240,500 | 25,363 | 69,608 | Total |

FOR UNITED STATES REPRESENTATIVE DISTRICT 02



519 of 519 (100.00%)

Election Day Precincts Reporting



FOR UNITED STATES REPRESENTATIVE DISTRICT 03



480 of 480 (100.00%)

Election Day Precincts Reporting

Favorite View As



| | Total Votes | Election Day | Early Voting | Absentee Mail | Candidate Choice |
|--------|----------------------|--------------|--------------|---------------|----------------------|
| 78.49% | 242,677 | 189,740 | 31,131 | 21,806 | FRANK D. LUCAS (REP) |
| 21.51% | 66,501 21.51% | 40,203 | 9,397 | 16,901 | ZOE MIDYETT (DEM) |
| | 309,178 | 229,943 | 40,528 | 38,707 | Total |

FOR UNITED STATES REPRESENTATIVE DISTRICT 04



350 of 350 (100.00%)

Election Day Precincts Reporting



Favorite View As Go to Top

| TOM COLE (REP) 28,106 | 25,115 | 159,875 | 213,096 | 67.79% |
|---------------------------|--------|---------|---------|--------|
| BOB WHITE (LIB) 1,450 | 861 | 8,492 | 10,803 | 3.44% |
| MARY BRANNON (DEM) 29,842 | 12,109 | 48,508 | 90,459 | 28.78% |
| Total 59,398 | 38,085 | 216,875 | 314,358 | |

FOR UNITED STATES REPRESENTATIVE **DISTRICT 05**



273 of 273 (100.00%)

Election Day Precincts Reporting

| Candidate Choice | Absentee Mail | Early Voting | Election Day | Total Votes | |
|----------------------|---------------|--------------|--------------|-------------|---------|
| | | | | 27222704677 | 50.000/ |
| STEPHANIE BICE (REP) | 30,890 | 9,174 | 118,127 | 158,191 | 52.06% |
| KENDRA S. HORN (DEM) | 55,324 | 10,764 | 79,570 | 145,658 | 47.94% |
| Total | 86,214 | 19,938 | 197,697 | 303,849 | |

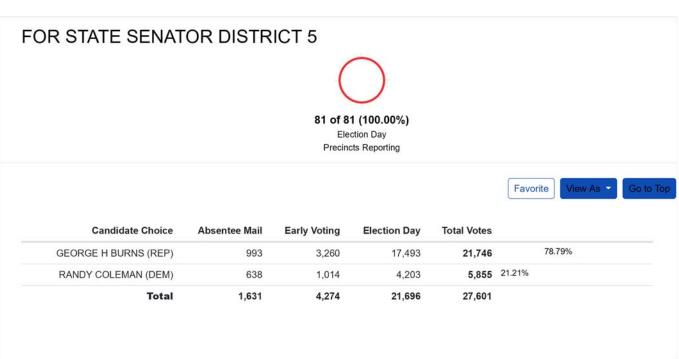
FOR STATE SENATOR DISTRICT 3

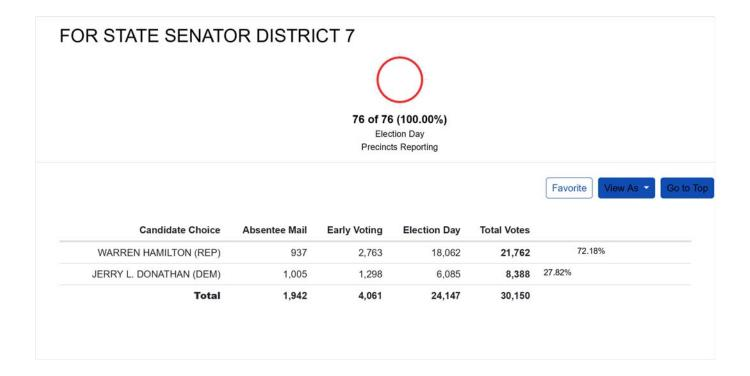


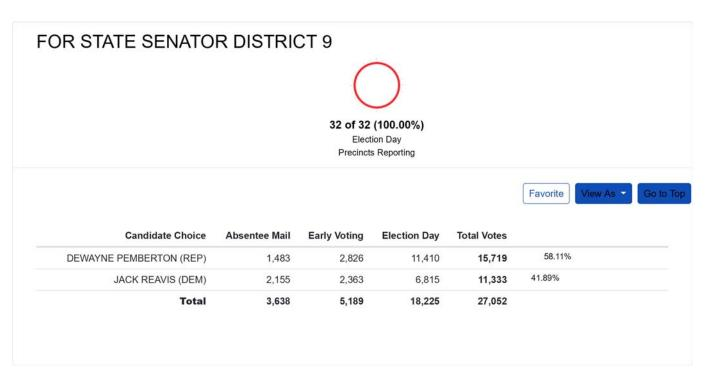
47 of 47 (100.00%)

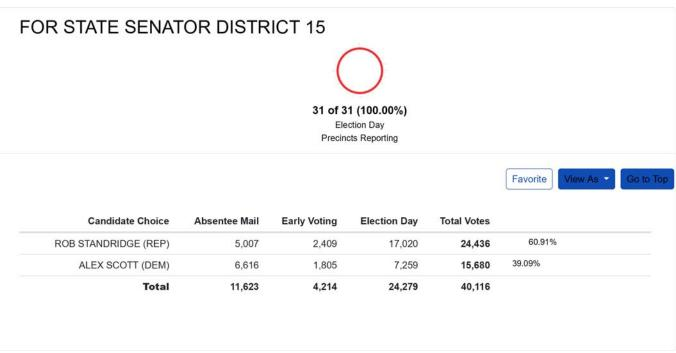
Election Day

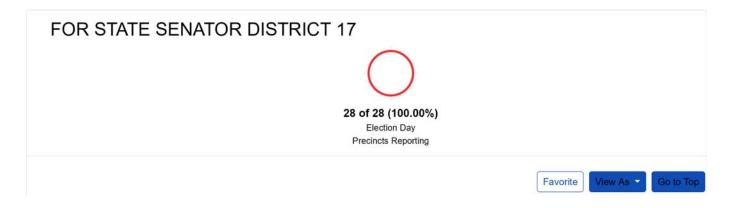












| Candidate Choice | Absentee Mail | Early Voting | Election Day | Total Votes | |
|------------------------|---------------|--------------|--------------|-------------|--------|
| SHANE DAVID JETT (REP) | 3,735 | 1,836 | 19,824 | 25,395 | 76.46% |
| GREG SADLER (LIB) | 2,420 | 715 | 4,684 | 7,819 | 23.54% |
| Total | 6,155 | 2,551 | 24,508 | 33,214 | |
| | | | | | |

FOR STATE SENATOR DISTRICT 21



31 of 31 (100.00%)

Election Day Precincts Reporting

Favorite **Candidate Choice** Absentee Mail **Early Voting Election Day Total Votes** 63.96% TOM J. DUGGER (REP) 2,198 14,669 18,774 1,907 36.04% RICK DUNHAM (DEM) 2,735 2,070 5,772 10,577 Total 4,642 4,268 20,441 29,351

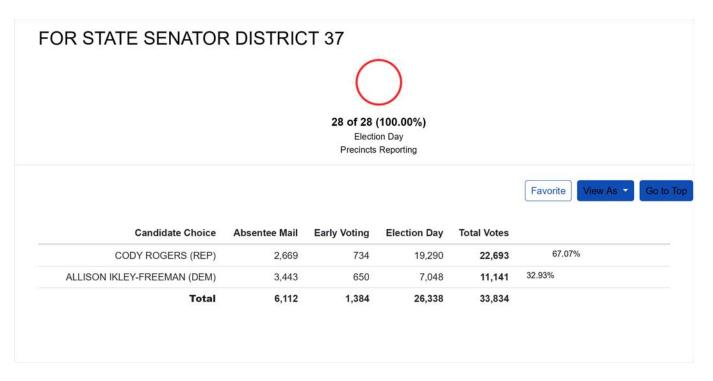
FOR STATE SENATOR DISTRICT 35

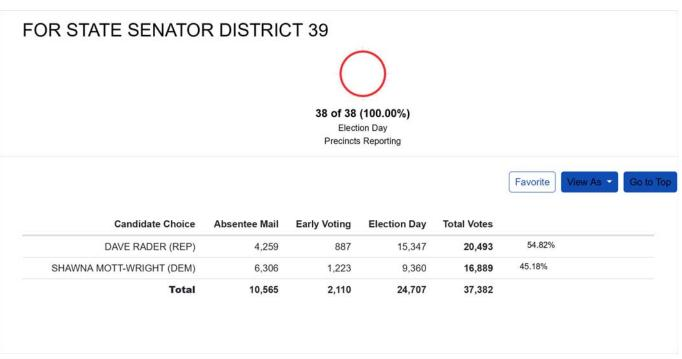


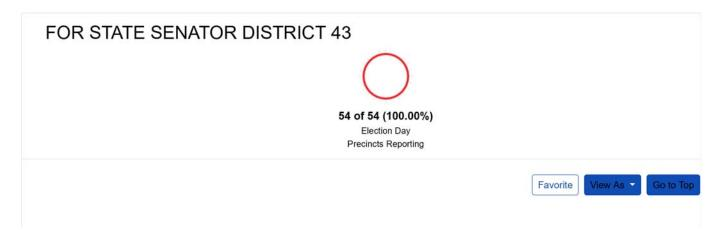
36 of 36 (100.00%)

Election Day Precincts Reporting

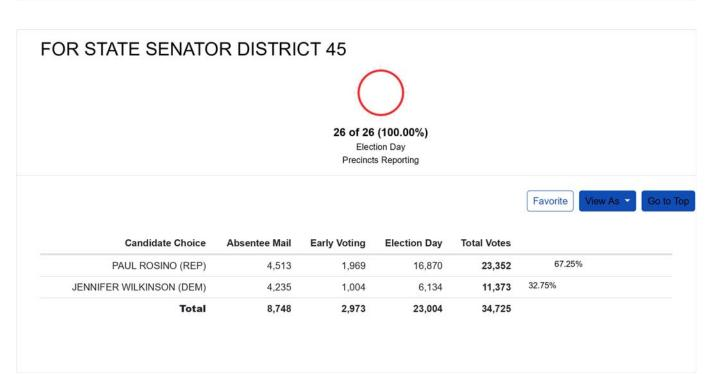
Favorite **Candidate Choice Absentee Mail Early Voting Election Day Total Votes** 49.10% CHERYL BABER (REP) 3,723 805 13,149 17,677 50.90% JO ANNA DOSSETT (DEM) 7,402 1,396 9,526 18,324 **Total** 11,125 2,201 22,675 36,001

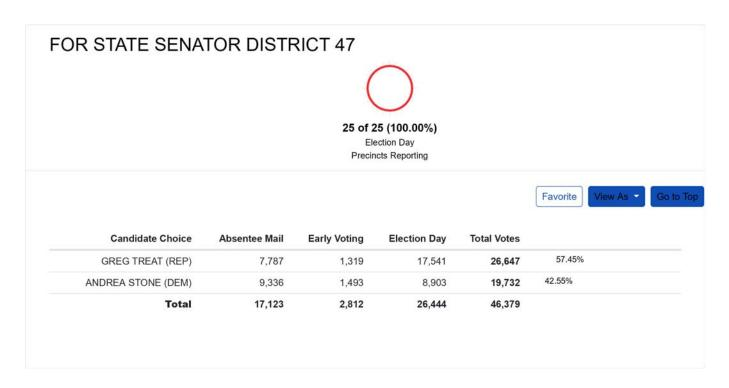


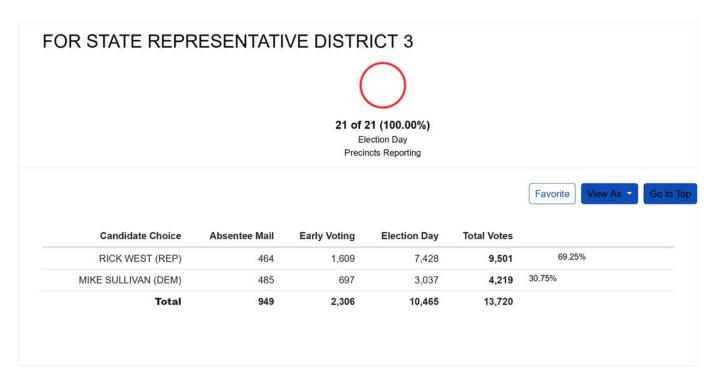


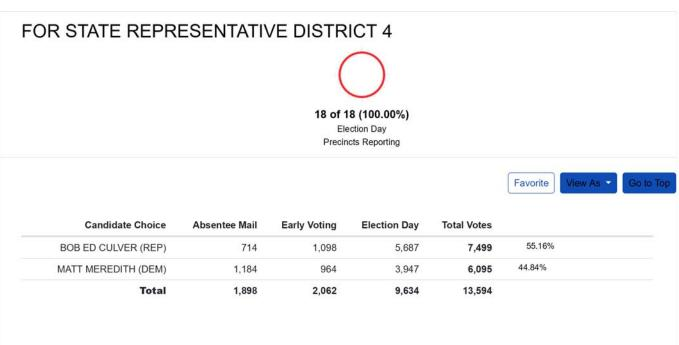


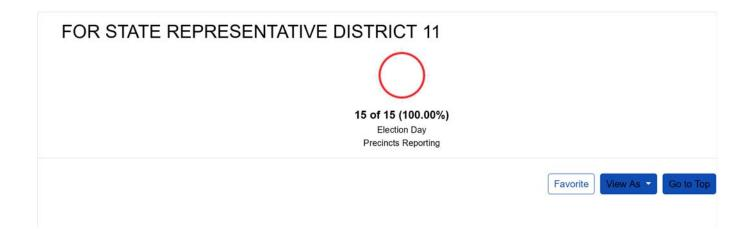
| JESSICA GARVIN (REP) 2,285 3,438 24,660 30,383 82.18% TERRI REIMER (DEM) 1,418 846 4,324 6,588 17.82% |
|---|
| TERRI REIMER (DEM) 1,418 846 4,324 6,588 17.82% |
| |
| Total 3,703 4,284 28,984 36,971 |











| Candidate Choice | Absentee Mail | Early Voting | Election Day | Total Votes | |
|-------------------------|---------------|--------------|---------------------|-------------|--------|
| WENDI STEARMAN (REP) | 1,251 | 1,634 | 9,448 | 12,333 | 67.77% |
| EMILIE TINDLE (DEM) | 1,605 | 864 | 3,397 | 5,866 | 32.23% |
| Total | 2,856 | 2,498 | 12,845 | 18,199 | |



13 of 13 (100.00%)

Election Day Precincts Reporting



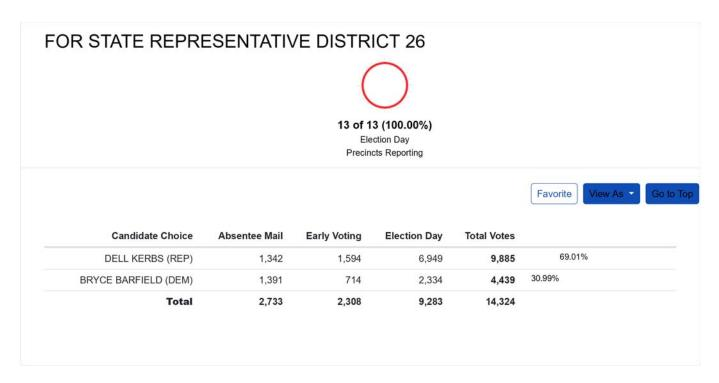
FOR STATE REPRESENTATIVE DISTRICT 24

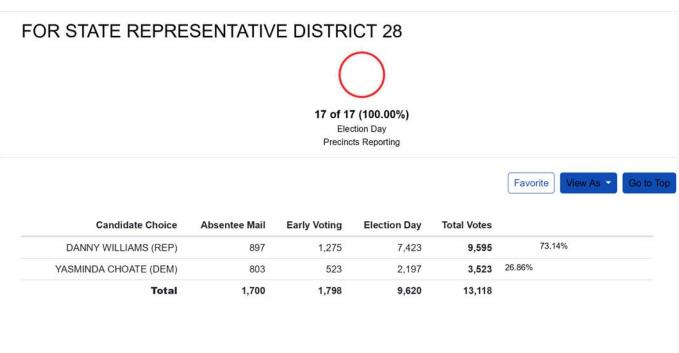


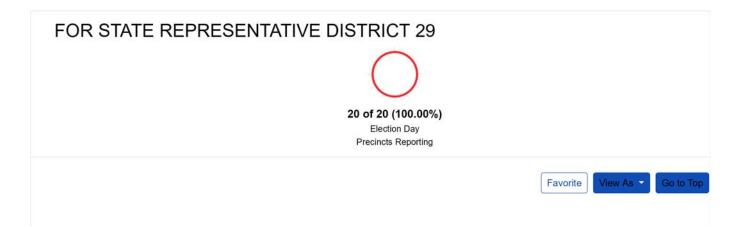
32 of 32 (100.00%)

Election Day Precincts Reporting

Favorite **Candidate Choice Absentee Mail Early Voting Election Day Total Votes** 66.11% LOGAN J. PHILLIPS (REP) 520 1,174 6,824 8,518 STEVE KOUPLEN (DEM) 538 693 3,136 4,367 33.89% 1,058 1,867 9,960 12,885 Total







| KYLE HILBERT (REP) 876 901 11,684 13,461 81.98% RICK PARRIS (DEM) 687 183 2,089 2,959 18.02% Total 1,563 1,084 13,773 16,420 |
|--|
| Notification (SEIII) |
| Total 1 563 1 084 13 773 16 420 |
| 1,000 1,004 10,770 10,420 |



17 of 17 (100.00%)

Election Day Precincts Reporting



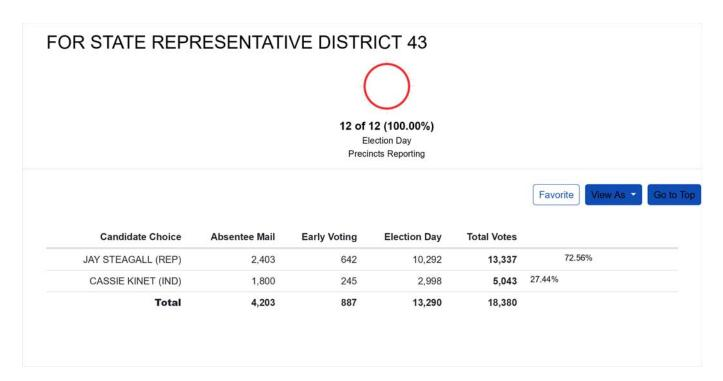
FOR STATE REPRESENTATIVE DISTRICT 34



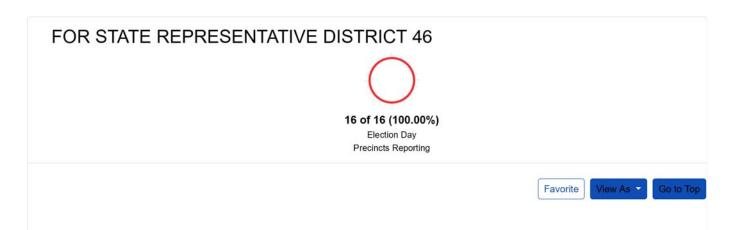
13 of 13 (100.00%)

Election Day Precincts Reporting

Favorite **Candidate Choice** Absentee Mail **Early Voting Election Day Total Votes** 47.46% AARON MEANS (REP) 657 968 3,926 5,551 TRISH RANSON (DEM) 1,694 1,374 3,077 6,145 52.54% 2,342 7,003 11,696 Total 2,351







| Candidate Choice | Absentee Mail | Early Voting | Election Day | Total Votes | |
|-------------------------|---------------|--------------|--------------|-------------|--------|
| NANCY SANGIRARDI (REP) | 2,107 | 1,127 | 7,019 | 10,253 | 49.81% |
| JACOB ROSECRANTS (DEM) | 4,517 | 1,111 | 4,704 | 10,332 | 50.19% |
| Total | 6,624 | 2,238 | 11,723 | 20,585 | |



39 of 39 (100.00%)

Early Voting

2,146

522

2,668

Election Day Precincts Reporting



Favorite

FOR STATE REPRESENTATIVE DISTRICT 56

Absentee Mail

654

359

1,013

Candidate Choice

TODD RUSS (REP)

Total

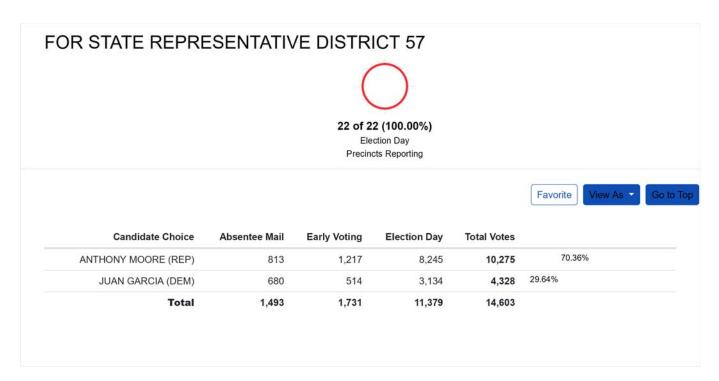
AUSTIN GIPSON-BLACK (DEM)

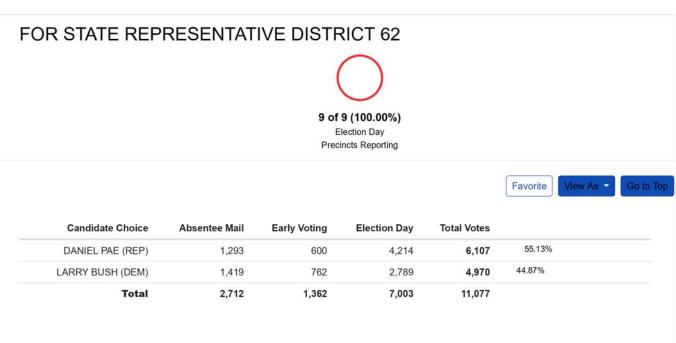


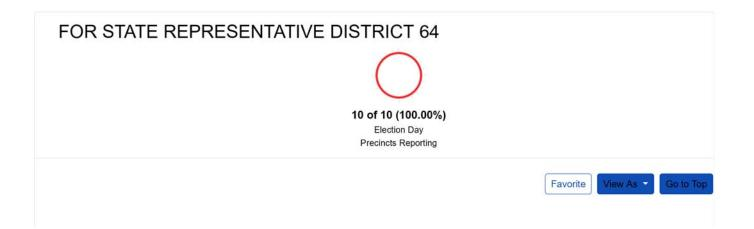
29 of 29 (100.00%)

Election Day Precincts Reporting

Favorite **Candidate Choice Absentee Mail Early Voting Election Day Total Votes** 67.03% DICK LOWE (REP) 1,075 7,053 8,680 552 CRAIG PARHAM (DEM) 558 649 3,063 4,270 32.97% Total 10,116 12,950 1,110 1,724







Favorite

| Candidate Choice | Absentee Mail | Early Voting | Election Day | Total Votes | |
|-------------------------|---------------|--------------|--------------|--------------------|--------|
| RANDE WORTHEN (REP) | 871 | 520 | 3,432 | 4,823 | 54.17% |
| KYLE EMMETT MERAZ (DEM) | 1,159 | 548 | 2,373 | 4,080 | 45.83% |
| Total | 2,030 | 1,068 | 5,805 | 8,903 | |

FOR STATE REPRESENTATIVE DISTRICT 65



23 of 23 (100.00%)

Election Day Precincts Reporting



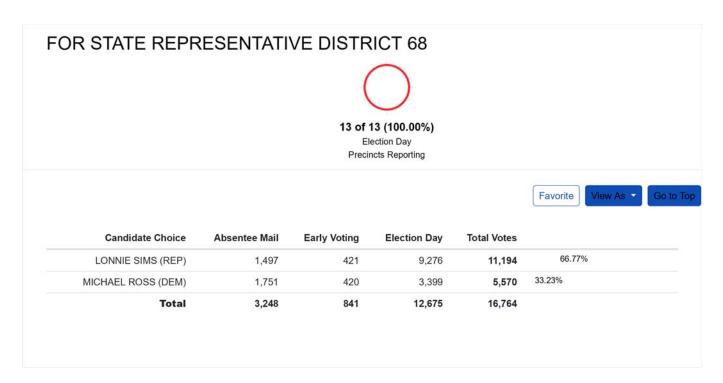
FOR STATE REPRESENTATIVE DISTRICT 66



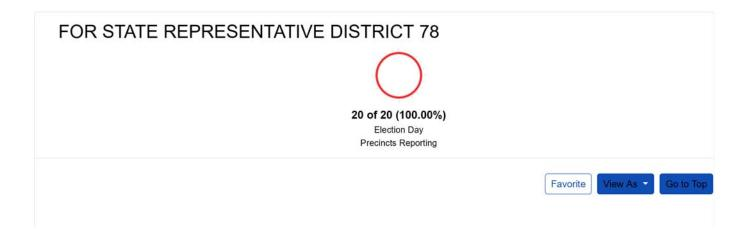
16 of 16 (100.00%)

Election Day Precincts Reporting

Favorite **Candidate Choice** Absentee Mail **Early Voting Election Day Total Votes** 65.15% JADINE NOLLAN (REP) 370 8,510 10,010 1,130 GREG LAIRD (DEM) 1,629 337 3,389 5,355 34.85% Total 2,759 707 11,899 15,365



FOR STATE REPRESENTATIVE DISTRICT 71 15 of 15 (100.00%) Election Day Precincts Reporting Favorite Go to Top **Candidate Choice** Absentee Mail **Early Voting Election Day Total Votes** 45.70% 6,767 MIKE MASTERS (REP) 5,051 1,373 343 54.30% DENISE BREWER (DEM) 3,169 616 4,257 8,042 Total 4,542 959 9,308 14,809



| Candidate Choice | Absentee Mail | Early Voting | Election Day | Total Votes | |
|-------------------------|---------------|--------------|--------------|-------------|--------|
| PAUL ROYSE (REP) | 825 | 259 | 5,377 | 6,461 | 40.95% |
| MELOYDE BLANCETT (DEM) | 3,328 | 667 | 5,320 | 9,315 | 59.05% |
| Total | 4,153 | 926 | 10,697 | 15,776 | |



19 of 19 (100.00%)

Election Day Precincts Reporting



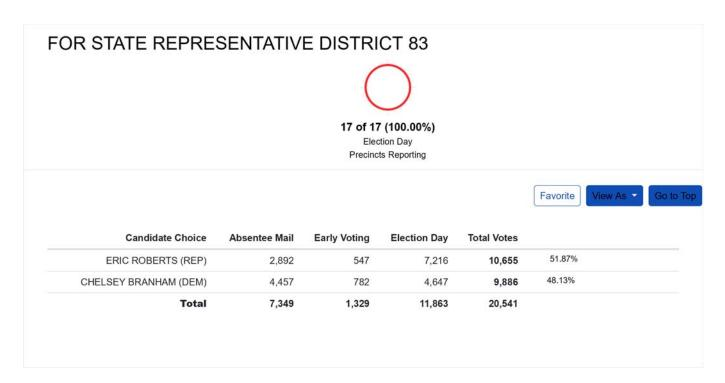
FOR STATE REPRESENTATIVE DISTRICT 81



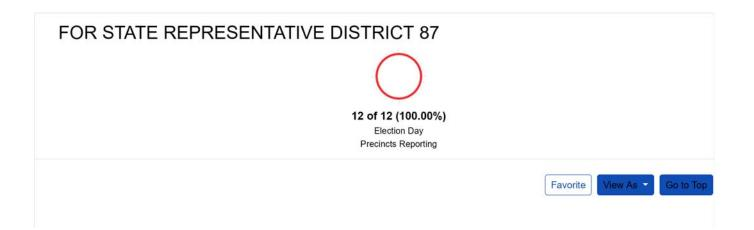
12 of 12 (100.00%)

Election Day Precincts Reporting

Favorite **Candidate Choice Absentee Mail Early Voting Election Day Total Votes** 62.36% MIKE OSBURN (REP) 2,681 759 7,265 10,705 JACOB BACCUS (DEM) 2,834 515 3,112 6,461 37.64% 10,377 17,166 Total 5,515 1,274



FOR STATE REPRESENTATIVE DISTRICT 85 16 of 16 (100.00%) Election Day Precincts Reporting Favorite Go to Top **Candidate Choice** Absentee Mail **Early Voting Election Day Total Votes** 43.63% 5,851 BILL ROBINSON (REP) 2,383 8,543 309 56.37% CYNDI MUNSON (DEM) 5,050 5,439 548 11,037 **Total** 7,822 857 10,901 19,580



| Candidate Choice | Absentee Mail | Early Voting | Election Day | Total Votes | |
|-------------------------|---------------|--------------|---------------------|-------------|--------|
| VALERIE WALKER (REP) | 936 | 140 | 4,425 | 5,501 | 39.76% |
| COLLIN WALKE (DEM) | 2,930 | 452 | 4,951 | 8,333 | 60.24% |
| Total | 3,866 | 592 | 9,376 | 13,834 | |



12 of 12 (100.00%)

Election Day Precincts Reporting



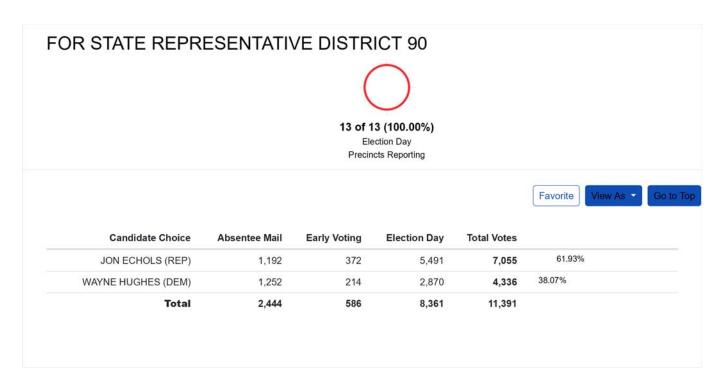
FOR STATE REPRESENTATIVE DISTRICT 89

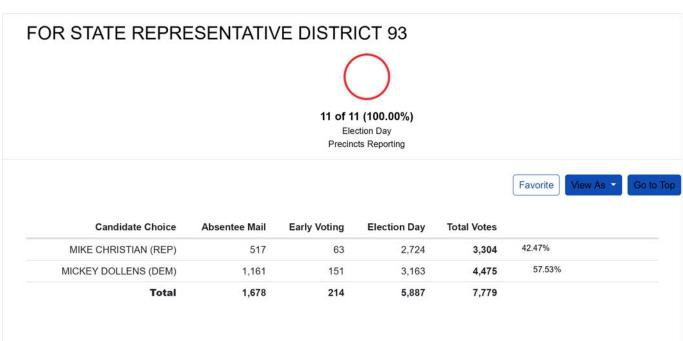


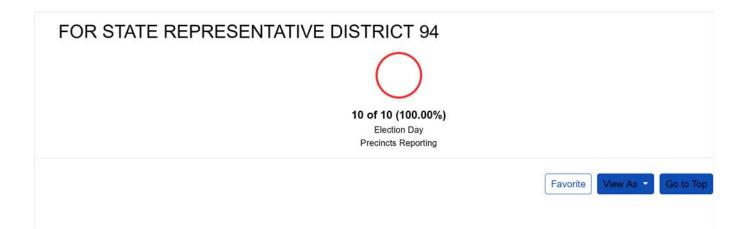
8 of 8 (100.00%)

Election Day Precincts Reporting

Favorite **Candidate Choice Absentee Mail Early Voting Election Day Total Votes** 33.57% JOHN HUTTON (REP) 143 16 1,158 1,317 JOSE CRUZ (DEM) 428 80 2,098 2,606 66.43% Total 571 96 3,256 3,923







| Candidate Choice | Absentee Mail | Early Voting | Election Day | Total Votes | |
|-------------------------|---------------|--------------|---------------------|-------------|--------|
| LAUREN RODEBUSH (REP) | 744 | 132 | 3,848 | 4,724 | 40.35% |
| ANDY FUGATE (DEM) | 2,195 | 422 | 4,367 | 6,984 | 59.65% |
| Total | 2,939 | 554 | 8,215 | 11,708 | |
| Total | 2,303 | 004 | 0,210 | 11,700 | |
| | | | | | |



11 of 11 (100.00%)

Election Day Precincts Reporting



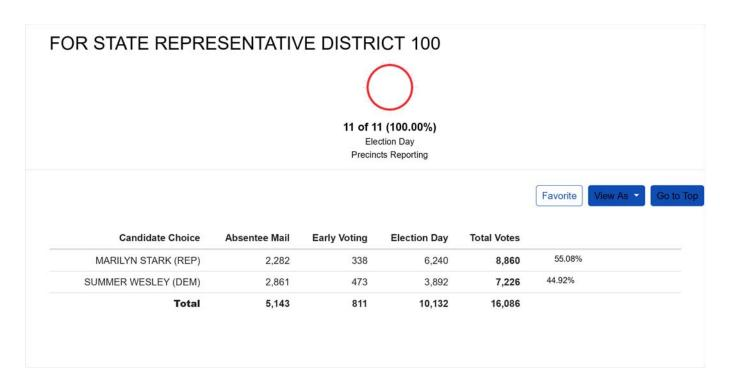
FOR STATE REPRESENTATIVE DISTRICT 97



18 of 18 (100.00%)

Election Day Precincts Reporting

Favorite **Candidate Choice Absentee Mail Early Voting Election Day Total Votes** 28.67% BEN M JANLOO (REP) 768 190 3,649 4,607 JASON LOWE (DEM) 3,362 1,327 6,773 11,462 71.33% 1,517 10,422 16,069 **Total** 4,130



FOR STATE REPRESENTATIVE DISTRICT 101 18 of 18 (100.00%) Election Day Precincts Reporting Favorite Go to Top **Candidate Choice** Absentee Mail **Early Voting Election Day Total Votes** 63.61% 10,068 ROBERT MANGER (REP) 1,865 204 12,137 815 4.27% A.J. BAILEY (LIB) 146 14 655 32.11% MADELINE SCOTT (DEM) 2,131 3,650 6,127 346 **Total** 4,142 564 14,373 19,079

SUPREME COURT DISTRICT 1 - MATTHEW JOHN KANE, IV



1948 of 1948 (100.00%)

Election Day Precincts Reporting



SUPREME COURT DISTRICT 6 - TOM COLBERT



1948 of 1948 (100.00%)

Election Day Precincts Reporting

Favorite Show/Hide Text **Candidate Choice** Absentee Mail **Early Voting Election Day Total Votes** 67.40% YES 180,763 98,017 658,376 937,156 32.60% NO 70,899 49,369 333,098 453,366 Total 251,662 147,386 991,474 1,390,522

SUPREME COURT DISTRICT 9 - RICHARD B. DARBY



1948 of 1948 (100.00%)

Election Day Precincts Reporting

Favorite Show/Hide Text **Candidate Choice** Absentee Mail **Early Voting Total Votes Election Day** 67.70% YES 157,689 98,597 676,650 932,936 32.30% NO 91,552 47,437 306,187 445,176 Total 249,241 146,034 982,837 1,378,112

COURT OF CRIMINAL APPEALS DISTRICT 2 - ROBERT L. HUDSON



1948 of 1948 (100.00%)

Election Day Precincts Reporting



COURT OF CRIMINAL APPEALS DISTRICT 3 - GARY L. LUMPKIN



1948 of 1948 (100.00%)

Election Day Precincts Reporting

| Carron on Carron Carron Street | | | | | |
|--------------------------------|---------------|--------------|--------------|-------------|--------|
| Candidate Choice | Absentee Mail | Early Voting | Election Day | Total Votes | |
| YES | 160,597 | 96,392 | 660,386 | 917,375 | 66.93% |
| NO | 87,292 | 48,632 | 317,340 | 453,264 | 33.07% |
| Total | 247,889 | 145,024 | 977,726 | 1,370,639 | |

COURT OF CIVIL APPEALS DISTRICT 1 - OFFICE 2 - JANE P. WISEMAN



1948 of 1948 (100.00%)

Election Day



COURT OF CIVIL APPEALS DISTRICT 2 -OFFICE 1 - DEBORAH B. BARNES



1948 of 1948 (100.00%)

Election Day Precincts Reporting



COURT OF CIVIL APPEALS DISTRICT 2 -OFFICE 2 - KEITH RAPP



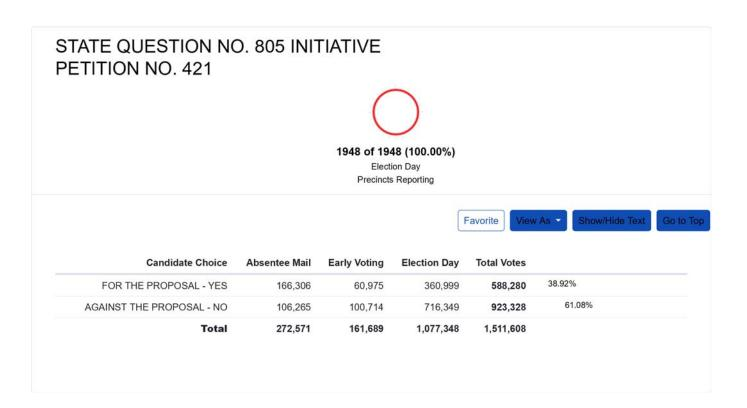
1948 of 1948 (100.00%)

Election Day Precincts Reporting

Favorite

show/Hide Text Go to Top **Candidate Choice Absentee Mail Early Voting Total Votes Election Day** 64.00% YES 164,568 91,819 615,103 871,490 36.00% NO 81,765 52,667 355,820 490,252 246,333 144,486 970,923 1,361,742 **Total**

2/23/2021, 5:23 PM 27 of 28





Server TLU: 11/06/2020 06:33:42 PM

© 2021 - Oklahoma State Election Board. Version 0.0.43

This website supports the latest versions of the following browsers: Microsoft Edge, Google Chrome, Mozilla Firefox, Apple Safari. Note to Mobile Users: we recommend viewing this site in landscape mode on your device for the best viewing experience.