

434

103,084

Total

519

293,206

4,190

1,169,883 1,566,173

CHRIS GARRITY | CODY BALLARD (IND)

**5,143** 0.33%

Candidate Choice	Absentee Mail	Early Voting	Election Day	Total Votes	
CHAD WILLIAMS (LIB)	6,344	16,114	91,799	114,257	7.43%
J. BRIAN BINGMAN (REP)	50,559	189,544	739,699	979,802	63.67%
HAROLD D SPRADLING (DEM)	43,736	83,225	317,775	444,736	28.90%
Total	100,639	288,883	1,149,273	1,538,795	

## FOR UNITED STATES REPRESENTATIVE DISTRICT 01



#### 296 of 296 (100.00%)

Election Day Precincts Reporting

Favorite View As Go to Top

Candidate Choice	Absentee Mail	Early Voting	Election Day	Total Votes	
KEVIN HERN (REP)	9,576	24,945	154,311	188,832	60.43%
DENNIS BAKER (DEM)	10,556	14,803	82,544	107,903	34.53%
IARK DAVID GARCIA SANDERS (IND)	683	1,479	13,604	15,766	5.05%
Total	20,815	41,227	250,459	312,501	

## FOR UNITED STATES REPRESENTATIVE DISTRICT 02



#### 545 of 545 (100.00%)

Election Day Precincts Reporting

Favorite View As Go to Top

Candidate Choice	Absentee Mail	Early Voting	Election Day	Total Votes	
JOSH BRECHEEN (REP)	6,399	52,667	179,057	238,123	74.18%
BRANDON WADE (DEM)	4,123	15,926	48,792	68,841	21.44%
RONNIE HOPKINS (IND)	304	2,097	11,660	14,061	4.38%
Total	10,826	70,690	239,509	321,025	

## FOR UNITED STATES REPRESENTATIVE

### **DISTRICT 04**



361 of 361 (100.00%)

Election Day Precincts Reporting

Favorite View As Go to Top

Candidate Choice	Absentee Mail	Early Voting	Election Day	Total Votes	
TOM COLE (REP)	10,390	45,081	144,491	199,962	65.25%
MARY BRANNON (DEM)	8,737	21,186	56,718	86,641	28.27%
JAMES STACY (IND)	971	3,579	15,320	19,870	6.48%
Total	20,098	69,846	216,529	306,473	

## FOR UNITED STATES REPRESENTATIVE DISTRICT 05



320 of 320 (100.00%)

Election Day Precincts Reporting

Favorite V

View As

Go to Top

Candidate Choice	Absentee Mail	Early Voting	Election Day	Total Votes	
STEPHANIE BICE (REP)	18,712	33,665	155,259	207,636	60.69%
MADISON HORN (DEM)	18,531	19,408	96,532	134,471	39.31%
Total	37,243	53,073	251,791	342,107	

## FOR STATE SENATOR DISTRICT 3



42 of 42 (100.00%)

Election Day Precincts Reporting

Favorite

View As

Go to Top

		Total Votes	Election Day	Early Voting	Absentee Mail	Candidate Choice
78.73%		28,812	21,285	6,714	813	JULIE McINTOSH (REP)
	21.27%	7,785	5,485	1,854	446	MARGARET COOK (IND)

Candidate Choice	Absentee Mail	Early Voting	Election Day	Total Votes
Total	1,259	8,568	26,770	36,597

## FOR STATE SENATOR DISTRICT 7



### 71 of 71 (100.00%)

Election Day Precincts Reporting

Favorite View As Go to Top

	Total Votes	Election Day	Early Voting	Absentee Mail	Candidate Choice
76.89%	25,473	19,255	5,640	578	WARREN D HAMILTON (REP)
23.11%	7,656	5,678	1,636	342	JERRY L. DONATHAN (DEM)
	33,129	24,933	7,276	920	Total

## FOR STATE SENATOR DISTRICT 15



#### 35 of 35 (100.00%)

Election Day Precincts Reporting

Favorite View As Go to Top

	Total Votes	Election Day	Early Voting	Absentee Mail	Candidate Choice
61.73%	24,806	16,737	6,479	1,590	LISA STANDRIDGE (REP)
38.27%	15,378	8,805	4,588	1,985	IZABETH FOREMAN (DEM)
	40,184	25,542	11,067	3,575	Total

## FOR STATE SENATOR DISTRICT 21



28 of 28 (100.00%)

Election Day Precincts Reporting

Favorite | View As | Go to Top

RANDY GRELLNER (REP)	592	4,216	13,664	18,472	64.58%
ROBIN FUXA (DEM)	693	2,816	6,624	10,133	35.42%
Total	1,285	7,032	20,288	28,605	

## FOR STATE SENATOR DISTRICT 25



#### 36 of 36 (100.00%)

Election Day Precincts Reporting

**Candidate Choice** Absentee Mail **Early Voting Election Day Total Votes** 67.17% BRIAN GUTHRIE (REP) 1,484 2,348 21,955 25,787 32.83% KAREN ANN GADDIS (DEM) 1,342 1,300 9,963 12,605 2,826 3,648 31,918 38,392

### FOR STATE SENATOR DISTRICT 33



#### 31 of 31 (100.00%)

Election Day Precincts Reporting

**Election Day** 

19,644

8,878

28,522

34,359

**Early Voting** 

2,184

1,212

3,396

Total Votes

23,105 67.25%

11,254 32.75%

View As

Go to Top

Favorite

Favorite

View As

Go to Top

1,277

1,164

2,441

Absentee Mail

## FOR STATE SENATOR DISTRICT 35

**Candidate Choice** 

BOB WILLIS (DEM)

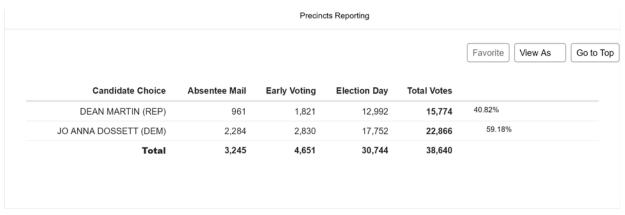
Total

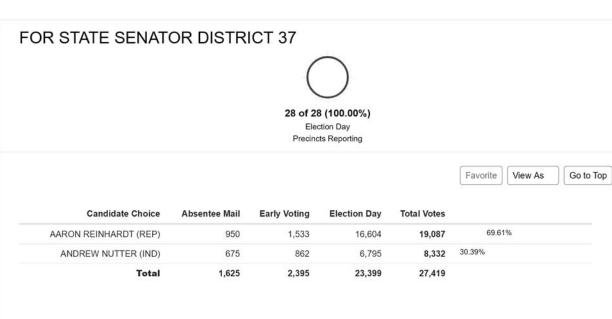
CHRISTI GILLESPIE (REP)

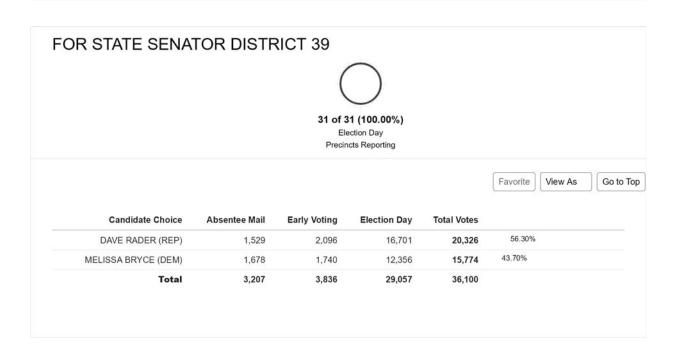


38 of 38 (100.00%)

Election Day







### FOR STATE SENATOR DISTRICT 43



#### 46 of 46 (100.00%)

Election Day Precincts Reporting

Favorite

View As

Go to Top

Candidate Choice	Absentee Mail	Early Voting	Election Day	Total Votes	
KENDAL SACCHIERI (REP)	1,198	4,838	24,013	30,049	80.49%
SAM GRAEFE (DEM)	614	1,171	5,497	7,282	19.51%
Total	1,812	6.009	29,510	37,331	

## FOR STATE SENATOR DISTRICT 47



#### 28 of 28 (100.00%)

Election Day Precincts Reporting

Favorite

View As

Go to Top

	Total Votes	Election Day	Early Voting	Absentee Mail	Candidate Choice
52.95%	20,952	15,204	2,834	2,914	ELLY E. HINES (REP)
47.05%	18,621	13,024	2,342	3,255	ERIN BREWER (DEM)
	39,573	28,228	5,176	6,169	Total

# FOR STATE SENATOR DISTRICT 46 (UNEXPIRED TERM)



28 of 28 (100.00%)

Election Day Precincts Reporting

Favorite

View As

Go to Top

Candidate Choice	Absentee Mail	Early Voting	Election Day	Total Votes	
ARLES BARTON (REP)	527	594	6,107	7,228	34.33%
MARK MANN (DEM)	1,340	1,390	9,992	12,722	60.42%
AVID PILCHMAN (IND)	72	67	968	1,107	5.26%
Total	1,939	2,051	17,067	21,057	



#### 42 of 42 (100.00%)

Election Day Precincts Reporting

Favorite

View As

Go to Top

Candidate Choice	Absentee Mail	Early Voting	Election Day	Total Votes	
RIA LAWHORN (LIB)	83	366	1,454	1,903	13.74%
DY DEMPSEY (REP)	243	2,059	9,647	11,949	86.26%
Total	326	2,425	11,101	13,852	

## FOR STATE REPRESENTATIVE DISTRICT 4



#### 21 of 21 (100.00%)

Election Day Precincts Reporting

Favorite

View As

Go to Top

	Total Votes	Election Day	Early Voting	Absentee Mail	<b>Candidate Choice</b>
67.86%	9,878	7,079	2,404	395	BOB ED CULVER (REP)
32.14%	4,678	3,046	1,367	265	CHRISTOPHER WIER (DEM)
	14,556	10,125	3,771	660	Total

### FOR STATE REPRESENTATIVE DISTRICT 12



16 of 16 (100.00%)

Election Day Precincts Reporting

Favorite

View As

Go to Top

Candidate Choice

Absentee Mail

Early Voting

**Election Day** 

Total Votes

Candidate Choice	Absentee Mail	Early Voting	Election Day	Total Votes	
MARK CHAPMAN (REP)	524	4,233	11,423	16,180	79.05%
CRYSTAL LaGRONE (DEM)	368	1,177	2,743	4,288	20.95%
Total	892	5,410	14,166	20,468	



31 of 31 (100.00%)

Election Day Precincts Reporting

Favorite View As

Go to Top

Candidate Choice	Absentee Mail	Early Voting	Election Day	Total Votes	
SCOTT FETGATTER (REP)	307	1,647	8,880	10,834	71.43%
ROSIE LYNCH (DEM)	228	772	3,334	4,334	28.57%
Total	535	2,419	12,214	15,168	

## FOR STATE REPRESENTATIVE DISTRICT 20



20 of 20 (100.00%)

Election Day Precincts Reporting

Favorite

View As

Go to Top

Candidate Choice	Absentee Mail	Early Voting	Election Day	Total Votes	
JONATHAN WILK (REP)	693	2,587	10,894	14,174	75.76%
MITCHELL JACOB (DEM)	429	1,027	3,080	4,536	24.24%
Total	1,122	3,614	13,974	18,710	

## FOR STATE REPRESENTATIVE DISTRICT 26



14 of 14 (100.00%)

Election Day Precincts Reporting



#### FOR STATE REPRESENTATIVE DISTRICT 34 12 of 12 (100.00%) Election Day Precincts Reporting Favorite View As Go to Top **Candidate Choice** Absentee Mail **Early Voting Election Day Total Votes** 41.45% ANDREW MUCHMORE (REP) 190 1,149 3,015 4,354

1,844

2,993

395

585

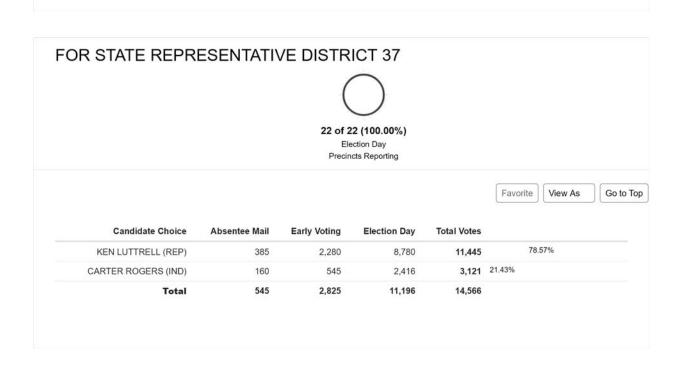
3,911

6,926

58.55%

6,150

10,504



### FOR STATE REPRESENTATIVE DISTRICT 38

TRISH RANSON (DEM)

Total



#### 44 of 44 (100.00%)

Election Day Precincts Reporting

Favorite View As Go to Top

Candidate Choice	Absentee Mail	Early Voting	Election Day	Total Votes	
JOHN PFEIFFER (REP)	455	2,314	12,287	15,056	84.84%
DOYLE LEWIS (DEM)	189	466	2,036	2,691	15.16%
Total	644	2.780	14,323	17,747	

## FOR STATE REPRESENTATIVE DISTRICT 39



#### 14 of 14 (100.00%)

Election Day Precincts Reporting

Favorite View As Go to Top

	otes	Total Votes	Election Day	Early Voting	Absentee Mail	Candidate Choice
24.12%	,513 24.12%	4,513	3,186	632	695	RICHARD PRAWDZIENSKI (LIB)
75.88%	,198	14,198	9,759	2,295	2,144	ERICK HARRIS (REP)
	,711	18,711	12,945	2,927	2,839	Total

## FOR STATE REPRESENTATIVE DISTRICT 41



#### 11 of 11 (100.00%)

Election Day Precincts Reporting

Favorite View As Go to Top

	Total Votes	Election Day	Early Voting	Absentee Mail	Candidate Choice
68.43%	14,327	10,397	2,576	1,354	DENISE CROSSWHITE HADER (REP)
31.57%	6,610	4,470	1,098	1,042	MIKE BOCKUS (DEM)
	20,937	14,867	3,674	2,396	Total



11 of 11 (100.00%)

Election Day Precincts Reporting

Favorite

View As

Go to Top

Candidate Choice	Absentee Mail	Early Voting	Election Day	Total Votes	
JAY W. STEAGALL (REP)	838	3,254	7,157	11,249	70.19%
CASSIE KINET (IND)	535	1,154	3,088	4,777	29.81%
Total	1,373	4,408	10,245	16,026	

## FOR STATE REPRESENTATIVE DISTRICT 45



15 of 15 (100.00%)

Election Day Precincts Reporting

Favorite

View As

Go to Top

	Total Votes	Election Day	Early Voting	Absentee Mail	Candidate Choice
3.50%	568	435	97	36	OBERT MURPHY (LIB)
44.10%	7,157	4,672	1,994	491	MATT WATSON (REP)
52.40%	8,503	5,345	2,241	917	ANNIE MENZ (DEM)
	16,228	10,452	4,332	1,444	Total

## FOR STATE REPRESENTATIVE DISTRICT 46



16 of 16 (100.00%)

Election Day Precincts Reporting

Favorite

View As

Go to Top

Candidate Choice	Absentee Mail	Early Voting	Election Day	Total Votes	
ALEXANDER W. TORVI (REP)	774	2,660	5,570	9,004	46.01%

Candidate Choice	Absentee Mail	Early Voting	Election Day	Total Votes		
JACOB ROSECRANTS (DEM)	1,470	3,225	5,871	10,566	53.99%	
Total	2,244	5,885	11,441	19,570		



10 of 10 (100.00%)

Election Day Precincts Reporting

					Favorite	View As G
Candidate Choice	Absentee Mail	Early Voting	Election Day	Total Votes		
DANIEL PAE (REP)	443	1,495	4,582	6,520	56.97%	
LLISON OFFIELD (DEM)	431	1,410	3,084	4,925	43.03%	
Total	874	2,905	7,666	11,445		

## FOR STATE REPRESENTATIVE DISTRICT 63



30 of 30 (100.00%)

Election Day Precincts Reporting

Candidate Choice	Absentee Mail	Early Voting	<b>Election Day</b>	Total Votes	
TREY CALDWELL (REP)	302	2,011	7,713	10,026	81.17%
SHYKIRA SMITH (DEM)	161	492	1,673	2,326	18.83%
Total	463	2,503	9,386	12,352	

## FOR STATE REPRESENTATIVE DISTRICT 64



14 of 14 (100.00%)

Election Day Precincts Reporting

Favorite View As Go to Top

Favorite View As

Go to Top



## FOR STATE REPRESENTATIVE DISTRICT 66



#### 18 of 18 (100.00%)

Election Day Precincts Reporting

Candidate Choice	Absentee Mail	Early Voting	Election Day	Total Votes	
KENNETH BLEVINS (LIB)	260	569	3,094	3,923	23.56%
CLAY STAIRES (REP)	433	2,574	9,721	12,728	76.44%
Total	693	3,143	12,815	16,651	

### FOR STATE REPRESENTATIVE DISTRICT 70



#### 18 of 18 (100.00%)

Election Day Precincts Reporting

Candidate Choice	Absentee Mail	Early Voting	Election Day	Total Votes	
BRADLEY BANKS (REP)	629	914	7,069	8,612	43.55%
SUZANNE E. SCHREIBER (DEM)	1,251	1,324	8,587	11,162	56.45%
Total	1,880	2,238	15,656	19,774	

## FOR STATE REPRESENTATIVE DISTRICT 74



#### 14 of 14 (100.00%)

Election Day Precincts Reporting



## FOR STATE REPRESENTATIVE DISTRICT 79



#### 15 of 15 (100.00%)

Election Day Precincts Reporting

Favorite

View As

View As

Go to Top

Favorite

Go to Top

**Election Day Candidate Choice Early Voting** Absentee Mail **Total Votes** 45.42% PAUL HASSINK (REP) 363 674 4,978 6,015 54.58% 609 MELISSA PROVENZANO (DEM) 762 5,856 7,227 972 1,436 10,834 13,242 Total

## FOR STATE REPRESENTATIVE DISTRICT 83



#### 15 of 15 (100.00%)

Election Day Precincts Reporting

**Candidate Choice** Absentee Mail **Early Voting Election Day Total Votes** 55.42% ERIC ROBERTS (REP) 1,582 1,055 7,932 10,569 44.58% JIMMY LAWSON (DEM) 1,526 967 6,009 8,502 3,108 2,022 13,941 19,071

## FOR STATE REPRESENTATIVE DISTRICT 84



#### 15 of 15 (100.00%)

Election Day Precincts Reporting

Favorite View As Go to Top

	Total Votes	Election Day	Early Voting	Absentee Mail	Candidate Choice
58.18%	7,104	6,124	451	529	TAMMY WEST (REP)
41.82%	5,107	4,196	344	567	JEREMY LAMB (DEM)
	12,211	10,320	795	1,096	Total

## FOR STATE REPRESENTATIVE DISTRICT 85



#### 18 of 18 (100.00%)

Election Day Precincts Reporting

Favorite View As Go to Top

	Total Votes	Election Day	Early Voting	Absentee Mail	Candidate Choice
39.08%	7,702	6,115	695	892	DAVID B. HOOTEN (REP)
60.92%	12,004	8,918	1,092	1,994	CYNDI MUNSON (DEM)
	19,706	15,033	1,787	2,886	Total

## FOR STATE REPRESENTATIVE DISTRICT 86



#### 30 of 30 (100.00%)

Election Day Precincts Reporting

Favorite View As Go to Top

	Total Votes	Election Day	Early Voting	Absentee Mail	Candidate Choice
77.31%	11,320	9,189	1,885	246	DAVID HARDIN (REP)
22.69%	3,323 2	2,578	585	160	ANNE FITE (DEM)
	14,643	11,767	2,470	406	Total



16 of 16 (100.00%)

Election Day Precincts Reporting

Favorite

View As

Go to Top

Candidate Choice	Absentee Mail	Early Voting	Election Day	Total Votes	
DAVE SCHNITTGER (REP)	332	363	3,659	4,354	38.49%
ELLYN HEFNER (DEM)	724	593	5,642	6,959	61.51%
Total	1,056	956	9,301	11,313	

## FOR STATE REPRESENTATIVE DISTRICT 88



15 of 15 (100.00%)

Election Day Precincts Reporting

Favorite

View As

Go to Top

Candidate Choice	Absentee Mail	Early Voting	Election Day	Total Votes	
ELLEN POGEMILLER (DEM)	1,072	1,093	7,446	9,611	76.88%
BOBBY McCOLLUM (IND)	185	280	2,426	2,891	23.12%
Total	1,257	1,373	9,872	12,502	

## FOR STATE REPRESENTATIVE DISTRICT 90



12 of 12 (100.00%)

Election Day Precincts Reporting

Favorite

View As

Go to Top

	Candidate Choice	Absentee Mail	Early Voting	Election Day	Total Votes	
	EMILY GISE (REP)	545	1,223	5,212	6,980	66.28%
NANA ABR	AM DANKWA (DEM)	329	555	2,667	3,551	33.72%

Candidate Choice	Absentee Mail	Early Voting	Election Day	Total Votes
Total	874	1,778	7,879	10,531



11 of 11 (100.00%)

Election Day Precincts Reporting

Go	View As	Favorite					
			Total Votes	Election Day	Early Voting	Absentee Mail	Candidate Choice
		4,471 39.43%		3,814	337	320	SUZANNE JOBE (REP)
	E	60.57%	6,869	5,533	638	698	ANDY FUGATE (DEM)
			11,340	9,347	975	1,018	Total

### FOR STATE REPRESENTATIVE DISTRICT 95



12 of 12 (100.00%)

Election Day Precincts Reporting

	Total Votes	Election Day	Early Voting	Absentee Mail	<b>Candidate Choice</b>
54.01%	7,240	6,016	681	543	MAX WOLFLEY (REP)
45.99%	6,164	4,916	650	598	TEGAN MALONE (DEM)
	13,404	10,932	1,331	1,141	Total

## FOR STATE REPRESENTATIVE DISTRICT 98



12 of 12 (100.00%)

Election Day Precincts Reporting

Favorite | View As | Go to Top

Favorite | View As

Go to Top

Favorite

View As

Show/Hide Text

Go to Top

Go to Top

Candidate Choice	Absentee Mail	Early Voting	Election Day	Total Votes	
GABE WOOLLEY (REP)	525	2,463	7,883	10,871	66.67%
CATHY SMYTHE (DEM)	419	1,267	3,749	5,435	33.33%
Total	944	3,730	11,632	16,306	

## FOR STATE REPRESENTATIVE DISTRICT 100



14 of 14 (100.00%)

Election Day Precincts Reporting

Candidate Choice	Absentee Mail	Early Voting	Election Day	Total Votes	
MARILYN STARK (REP)	1,029	673	6,115	7,817	50.94%
HAUNTE GILMORE (DEM)	1,093	745	5,691	7,529	49.06%
Total	2,122	1,418	11,806	15,346	

## SUPREME COURT DISTRICT 3



1984 of 1984 (100.00%)

Election Day Precincts Reporting

Favorite

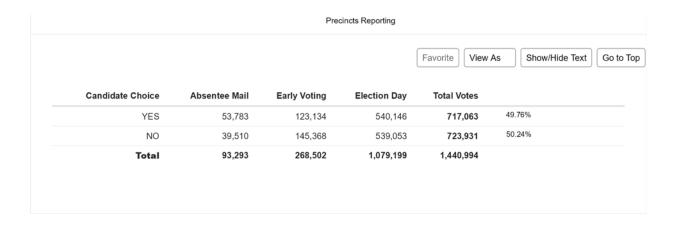
	Total Votes	Election Day	Early Voting	Absentee Mail	Candidate Choice
50.27%	725,064	545,098	124,226	55,740	YES
49.73%	717,360	535,324	144,683	37,353	NO
	1,442,424	1,080,422	268,909	93,093	Total

## SUPREME COURT DISTRICT 4



1984 of 1984 (100.00%)

Election Day



### SUPREME COURT DISTRICT 7



#### 1984 of 1984 (100.00%)

Election Day Precincts Reporting

Favorite

Favorite

View As

View As

Show/Hide Text

Show/Hide Text

Go to Top

Go to Top

**Early Voting Total Votes Candidate Choice** Absentee Mail **Election Day** 51.02% YES 54,260 126,424 556,778 737,462 48.98% NO 39,395 143,012 525,632 708,039 93,655 269,436 1,082,410 1,445,501 Total

### **COURT OF CRIMINAL APPEALS DISTRICT 1**



### 1984 of 1984 (100.00%)

Election Day Precincts Reporting

**Candidate Choice** Absentee Mail **Early Voting Election Day Total Votes** YES 56,637 166,333 678,361 901,331 64.30% 35.70% NO 32,939 95,000 372,589 500,528 89,576 261,333 Total 1,050,950 1,401,859

## **COURT OF CRIMINAL APPEALS DISTRICT 4**

Go to Top

Show/Hide Text



#### 1984 of 1984 (100.00%)

Election Day Precincts Reporting

Favorite View As Show/Hide Text Go to Top

View As

Favorite

Candidate Choice	Absentee Mail	Early Voting	Election Day	Total Votes	
YES	58,406	163,423	667,351	889,180	63.71%
NO	31,126	96,671	378,733	506,530	36.29%
Total	89,532	260,094	1.046,084	1,395,710	

## COURT OF CRIMINAL APPEALS DISTRICT 5



#### 1984 of 1984 (100.00%)

Election Day Precincts Reporting

	Total Votes	Election Day	Early Voting	Absentee Mail	Candidate Choice
59.11%	824,173	617,103	147,524	59,546	YES
40.89%	570,169	427,793	112,313	30,063	NO
	1,394,342	1,044,896	259,837	89,609	Total

## COURT OF CIVIL APPEALS DISTRICT 2 - OFFICE 2



#### 1984 of 1984 (100.00%)

Election Day Precincts Reporting

Favorite View As Show/Hide Text Go to Top

	5	Total Votes	Election Day	Early Voting	Absentee Mail	Candidate Choice
64.53%	8	897,568	676,465	165,831	55,272	YES
35.47%	6	493,256	366,013	93,338	33,905	NO
	4	1,390,824	1,042,478	259,169	89,177	Total

## COURT OF CIVIL APPEALS DISTRICT 4 - OFFICE 2



#### 1984 of 1984 (100.00%)

Election Day Precincts Reporting

Favorite View As Show/Hide Text Go to Top

			F - 1 - 1/- 1/		
	Total Votes	Election Day	Early Voting	Absentee Mail	Candidate Choice
64.99%	901,963	679,945	166,708	55,310	YES
35.01%	485,896	360,235	91,853	33,808	NO
	1,387,859	1,040,180	258,561	89,118	Total

## COURT OF CIVIL APPEALS DISTRICT 5 - OFFICE 1



#### 1984 of 1984 (100.00%)

Election Day Precincts Reporting

Favorite | View As | Show/Hide Text | Go to Top

	Total Votes	Election Day	Early Voting	Absentee Mail	Candidate Choice
64.56%	895,718	674,511	165,404	55,803	YES
35.44%	491,636	365,302	92,962	33,372	NO
	1,387,354	1,039,813	258,366	89,175	Total

## COURT OF CIVIL APPEALS DISTRICT 5 - OFFICE 2



1984 of 1984 (100.00%)

Election Day Precincts Reporting

Favorite View As Show/Hide Text Go to Top

	Total Votes	Election Day	Early Voting	Absentee Mail	Candidate Choice
58.75%	803,735	601,494	143,779	58,462	YES
41.25%	564,408	422,972	111,754	29,682	NO
	1,368,143	1,024,466	255,533	88,144	Total

## COURT OF CIVIL APPEALS DISTRICT 6 - OFFICE 1



#### 1984 of 1984 (100.00%)

Election Day Precincts Reporting

Favorite View As Show/Hide Text Go to Top **Candidate Choice** Absentee Mail **Early Voting Election Day Total Votes** 61.55% YES 56,015 148,768 614,145 818,928 38.45% NO 30,358 98,329 382,933 511,620 1,330,548 997,078 86,373 247,097 Total

## COURT OF CIVIL APPEALS DISTRICT 6 - OFFICE 2



### 1984 of 1984 (100.00%)

Election Day Precincts Reporting

Favorite

View As

Show/Hide Text

Go to Top

	Total Votes	Election Day	Early Voting	Absentee Mail	Candidate Choice
59.29%	788,523	591,749	142,241	54,533	YES
40.71%	541,363	404,744	104,793	31,826	NO
	1,329,886	996,493	247,034	86,359	Total

STATE QUESTION NO. 833 LEGISLATIVE REFERENDUM NO. 376

Go to Top

Show/Hide Text



#### 1984 of 1984 (100.00%)

Election Day Precincts Reporting

**Candidate Choice** Absentee Mail **Early Voting Election Day Total Votes** FOR THE PROPOSAL - YES 38,317 100,583 421,082 559,982 38.39% 61.61% AGAINST THE PROPOSAL - NO 56,416 172,221 669,889 898,526 94,733 272,804 1,090,971 1,458,508 Total

Favorite

Favorite

View As

View As

## STATE QUESTION NO. 834 LEGISLATIVE REFERENDUM NO. 377



#### 1984 of 1984 (100.00%)

Election Day Precincts Reporting

**Candidate Choice** Absentee Mail **Early Voting Election Day Total Votes** 80.73% FOR THE PROPOSAL - YES 225,190 1,207,520 73,069 909,261 288,267 19.27% AGAINST THE PROPOSAL - NO 25,399 54,352 208,516 279,542 1,117,777 1,495,787 Total 98,468

Server TLU: 11/08/2024 05:49:51 PM

Show/Hide Text

Go to Top

© 2024 - Oklahoma State Election Board. Version 2.00.03

This website supports the latest versions of the following browsers: Microsoft Edge, Google Chrome, Mozilla Firefox, Apple Safari. Note to Mobile Users: we recommend viewing this site in landscape mode on your device for the best viewing experience.